

Goodbody Asset Management

Goodbody Dividend Income 4 Fund - GDI 4

- Underlying dividend equities contribute positively
- Government and corporate bonds deliver attractive total return

Via New Ireland

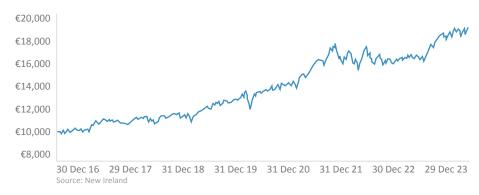
New Ireland Risk Rating

1-2-3-4-5-6-7

Fund performance

The Fund delivered robust performance in September, driven by both its underlying dividend paying equities and its investment grade fixed income holdings. Central bank monetary policy was a focal point in September, with the Fed initiating its cutting cycle and the ECB also loosening policy. With such a focus on interest rate sensitivity, US home improvement retailer, Home Depot, was the top performing equity holding. The Fund's investment grade government and corporate bonds contributed positively to return, delivering a total return of over 1% in the month. The Fund's downside protection strategy (index put options) was a modest drag in the month.

Value of €10,000 invested



		1 MTH	3 MTH	YTD	1 YR	3 YR	5 YR	Since inception
	Fund	0.7%	1.9%	8.9%	17.7%	21.2%	51.9%	93.2%
Source: New Ireland Performance of Goodbody Dividend Income 4 (Serie						nd Income 4 (Series 6 R)		

Why consider the Goodbody Dividend Income 4 Fund?

1. Income Oriented Multi Asset Exposure

The Fund invests in high quality dividend paying equities which act as the engine of real returns for investors. Other assets, such as cash, fixed income and exchange traded funds are used to provide diversification and reduce volatility.

2. Active asset allocation

The Investment Team employs an asset allocation framework to tactically adjust exposure to equities throughout the investment cycle.

3. Risk management strategy

This strategy helps to reduce volatility and smooth the returns journey for investors.

Warning: Past performance is not a reliable guide to future performance.

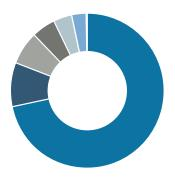
For Financial Advisors Only

The Goodbody Dividend Income 4 Fund is a risk managed multi-asset fund which invests in high quality dividend paying stocks as well as income generating Bonds, REITS, Alternatives and Cash.

Key information

Fund launch date	3 March 2016
Base currency	€
Pricing/Dealing	Daily
Month end unit price (€)	1.86
*Bond duration (years)	5.3

Asset Split as at 30 September 2024



Equity	72%
Corporate Bonds*	9%
Government Bonds*	7%
Cash & Equivalents	5%
Alternatives	4%
Property	3%
Put Options	0.2%

Note: due to rounding, percentages may not always sum to 100%.

Source: Goodbody

Performance is shown gross of taxation and gross of Fund management fees.

Equity sector split as at 30 September 2024

Technology	32%
Industrials	21%
Healthcare	14%
Financials	12%
Consumer Discretionary	9%
Consumer Staples	7%
Materials	5%
Telecoms	0%
Utilities	0%
Energy	0%

Source: Goodbody

Market commentary

After declining by more than 4% at the beginning of the month, equity markets quickly recovered, leading the MSCI World to end September 1% higher. The Utilities and Consumer Discretionary sectors outperformed, both rising by more than 5%. Meanwhile, the Energy sector lagged, as oil prices declined by 9%. It was a notable month for Chinese equities, following the announcement of both monetary and fiscal supports. Both the Hang Seng and the Shanghai Composite indices ended 18% higher. Interest rate cuts led bond market prices in both the US and Europe to rise by more than 1%. The Fed began its much-anticipated cutting cycle with a 0.5% interest rate reduction. In Europe, the ECB opted for its second consecutive 0.25% cut. Softer European economic data, most notably inflation and PMI readings, saw the market price in another 0.25% reduction in October.

Warning: Dividend Income is not guaranteed and may rise or fall in value.

Warning: The value of your investment may go down as well as up.

Warning: This Fund may be affected by changes in currency exchange rates.

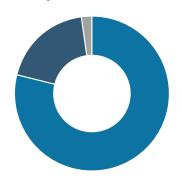
Warning: If you invest in this Fund you may lose some or all of the money you invest.

Top 10 equity holdings as at 30 September 2024

Apple	4.9%
Microsoft	4.9%
Alphabet	3.3%
XIX	3.3%
Amphenol	3.2%
Mastercard	3.0%
S&P Global	2.9%
Stryker	2.8%
Carlisle	2.7%
Novo Nordisk	2.7%

Source: Goodbody

Geographic equity mix as at 30 September 2024



North America	79%
Europe (ex. UK)	19%
Asia Pacific (ex. Japan)	2%
UK	0%
Japan	0%

Source: Goodbody

The Fund is a unit linked fund of the life company. The value of your life assurance policy is linked to the performance of the Fund. Please contact your financial adviser or New Ireland to make additional premiums. Please refer to your policy documentation for information on fees, charges and risks that apply to your investment.

This publication has been approved by Goodbody Stockbrokers UC. The information has been taken from sources we believe to be reliable, we do not guarantee their accuracy or completeness and any such information may be incomplete or condensed. All opinions and estimates constitute best judgement at the time of publication and are subject to change without notice. The information, tools and material presented in this document are provided to you for information purposes only and are not to be used or considered as an offer or the solicitation of an offer to sell or to buy or subscribe for securities.

This document is not to be relied upon in substitution for the exercise of independent judgement. Nothing in this publication constitutes investment, legal, accounting or tax advice, or a representation that any investment or strategy is suitable or appropriate to your individual circumstances, or otherwise constitutes a personal recommendation to you. Registered Office: 9-12 Dawson Street, Dublin 2, Ireland. T: +353 1 667 0400. Registered in Ireland No. 54223.

Goodbody Stockbrokers UC, trading as Goodbody, is regulated by the Central Bank of Ireland and Goodbody Stockbrokers UC is authorised and regulated in the United Kingdom by the Financial Conduct Authority. Goodbody is a member of Euronext Dublin and the London Stock Exchange. Goodbody is a member of the group of companies headed by AIB Group plc. 000800 1024

